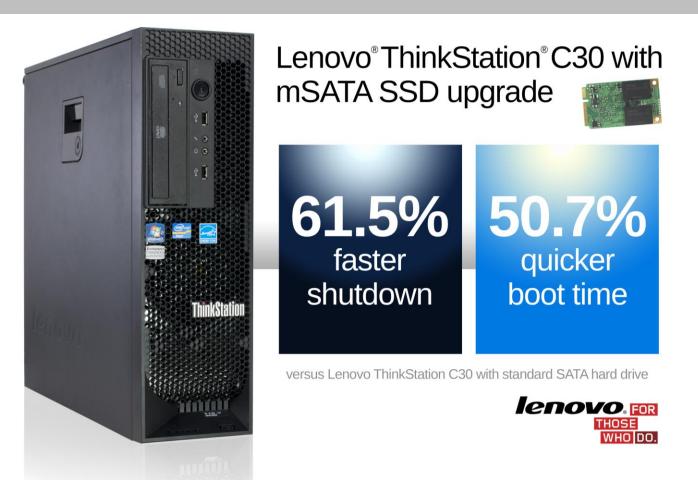
INCREASING PERFORMANCE ON THE LENOVO THINKSTATION C30 WITH MSATA DRIVES



High-end workstations such as the Lenovo ThinkStation C30 offer peak performance for your most demanding applications. Even if your chosen workstation delivers great performance with its base configuration, there are still cost-effective ways to improve performance. By adding an mSATA solid-state drive (SSD) to your new workstation alongside the traditional SATA hard-disk drive (HDD) that comes standard, you can enable your system to perform basic tasks even faster.

In the Principled Technologies labs, we looked at the impact that adding an mSATA drive to a Lenovo ThinkStation C30 workstation has on performance. We measured how long it took the system to shut down and to boot up using only a traditional HDD and with an additional advanced mSATA SSD. We found that adding a faster mSATA drive made shutdown times 61.5 percent faster and boot times 50.7 percent faster than with only a standard SATA HDD.

Our results show that just by adding an extra, faster drive when you purchase your Lenovo ThinkStation C30, you can increase performance over the base configuration, which can both improve user experience and increase worker productivity.



INCREASE PERFORMANCE BY ADDING FASTER DRIVES

Though your workstation can get the job done, you should consider upgrading key hardware within the system to increase performance. Adding a faster mSATA SSD to the base configuration can dramatically increase performance for only a small additional investment, while letting you enjoy the capacity of the SATA HDD that remains.

We tested the shutdown and boot performance of a Lenovo ThinkStation C30 configured two ways: 1) with the operating system (OS) running on the standard SATA HDD and 2) keeping the SATA HDD but adding an mSATA SSD and moving the OS to it. We used the Windows Assessment and Deployment Kit (ADK), a Microsoft tool that helps evaluate systems on several criteria, to test boot and shutdown performance. For more information about Windows ADK, visit <u>http://www.microsoft.com/en-us/download/details.aspx?id=28997</u>.

Adding an mSATA SSD to the Lenovo ThinkStation C30 vastly improved the boot and shutdown times for the system. As Figure 1 shows, the ThinkStation C30 configuration with the mSATA SSD shut down in only 6.2 seconds -- 61.5 percent faster than the 16.0 seconds it took the same system with only a SATA HDD.

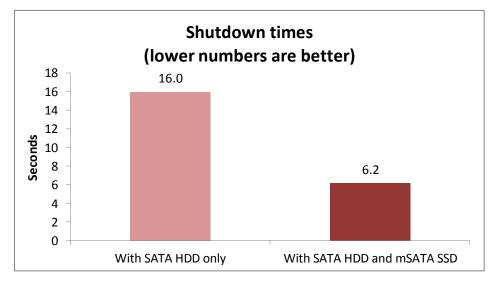


Figure 1: When we added an mSATA SSD, the Lenovo ThinkStation C30 shut down 61.5 percent faster than when it used only a SATA HDD.

> Figure 2 compares the boot times for the Lenovo ThinkStation C30 using a base SATA HDD configuration and when we added a faster mSATA SSD. The mSATA SSD configuration booted in just 23.1 seconds -- 50.7 percent faster than the 46.9 seconds it took the ThinkStation C30 using only the traditional HDD.

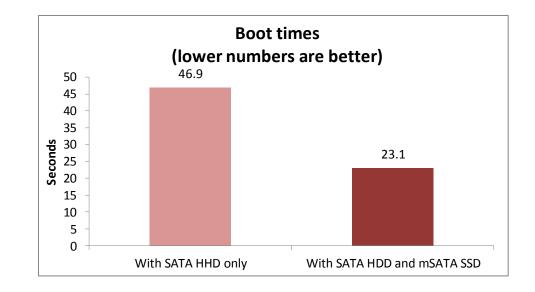


Figure 2: When we added an mSATA SSD, the Lenovo ThinkStation C30 booted 50.7 percent faster than when it used only a SATA HDD.

Figure 3 details the results of our boot and shutdown time tests. We ran each test three times and report the median result.

	Lenovo ThinkStation C30 with SATA HDD only	Lenovo ThinkStation C30 with SATA HDD and mSATA SSD	Percent win when adding mSATA SSD
Shutdown duration (sec)	16.0	6.2	61.5%
Total boot duration (sec)	46.9	23.1	50.7%

Figure 3: Test results for the shutdown and boot time tests. Lower numbers are better.

IN CONCLUSION

Maximizing the performance of your workstation through cost-effective drive additions can help you get the most out of your system. In our tests, we found that the Lenovo ThinkStation C30 booted 50.7 percent faster and shut down 61.5 percent faster when we added an mSATA SSD to a base configuration with a SATA HDD. These results show that adding an mSATA SSD to your new workstation is a great strategy to help maximize the performance of your Lenovo ThinkStation C30.

APPENDIX A – SYSTEM CONFIGURATION INFORMATION

Figure 4 provides detailed configuration information for the test system.

System	Lenovo ThinkStation C30
General	
Number of processor packages	2
Number of cores per processor	4
Number of hardware threads per core	1
Total number of system threads	8
System power management policy	ThinkCentre Default
Processor power-saving option	EIST
CPU	
Vendor	Intel®
Name	Xeon®
Model number	E5-2603
Stepping	M1
Socket type	LGA2011
Bus/Core Ratio	18
Core frequency (GHz)	1.80
Intel QuickPath Interconnect Speed	6.4 GT/s
L1 cache	256 KB (32 KB + 32 KB per core)
L2 cache	1 MB (256 KB per core)
L3 cache	10 MB (shared)
Platform	
Vendor	Lenovo
Motherboard chipset	Intel C602
BIOS name and version	Lenovo A1KT39AUS (08/10/2012)
Memory module(s)	
Vendor and model number	Micron MT9JSF25672PZ-1G6M1FE
Туре	PC3-12800
Speed (MHz)	1,600
Speed running in the system (MHz)	1,600
Timing/Latency (tCL-tRCD-tRP-tRASmin)	7-7-7-19
Size (MB)	2,048
Number of memory module(s)	4
Total amount of system RAM (GB)	8
Chip organization (single-sided/double-sided)	Double-sided
Channel (single/dual/quad)	Quad
Drives	
Drive #1 –SATA drive tests	
Vendor and model number	Seagate ST500DM002-1BD14
Size (GB)	500
Buffer size (MB)	16
RPM	7,200

System	Lenovo ThinkStation C30	
Туре	SATA 6.0Gb/s	
Controller	Intel C600 Series Chipset SATA RAID Controller	
Driver	Intel 3.2.0.1126 (06/20/2012)	
Drive #2 – mSATA drive tests		
Vendor and model number	Samsung [®] MZMPC128 m-SATA	
Size (GB)	128	
Туре	SATA 6.0Gb/s	
Controller	Intel C600 Series Chipset SATA RAID Controller	
Driver	Intel 3.2.0.1126 (06/20/2012)	
Operating system		
Name	Microsoft [®] Windows [®] 7 Professional x64	
Build number	7601	
Service Pack	1	
File system	NTFS	
Kernel	ACPI x64-based PC	
Language	English	
Microsoft DirectX version	11	
Graphics		
Vendor and model number	NVIDIA [®] Quadro [®] 600	
Туре	Discrete	
Chipset	Quadro 600	
BIOS version	70.8.7c.0.1	
Total available graphics memory (MB)	4,839	
Dedicated video memory (MB)	1,024	
System video memory (MB)	0	
Shared system memory (MB)	3,815	
Resolution	1,280 x 1,024	
Driver	NVIDIA 8.17.12.7642 (12/10/2011)	
Sound card/subsystem		
Vendor and model number	Realtek High Definition Audio	
Driver	Realtek 6.0.1.6581 (02/29/2012)	
Ethernet #1		
Vendor and model number	Intel 82579LM Gigabit	
Driver	Intel 11.15.16.0 (01/11/2012)	
Optical drive(s)		
Vendor and model number	LG DH40N	
Туре	DVD-ROM	
USB ports		
Number	12	
Туре	10 x USB 2.0, 2 x USB 3.0	
Other	Serial port	

Lenovo ThinkStation C30		
Monitor		
ViewSonic [®] VG730m		
17		
60		

Figure 4: Configuration information for the test system.

APPENDIX B - HOW WE TESTED

Installing the OS on the mSATA SSD

- 1. Create recovery disks using the Lenovo Recovery Disk utility.
- 2. Power down the workstation, and disconnect the power.
- 3. Disconnect the SATA HDD.
- 4. Insert the mSATA SSD into the mPCIe slot on the motherboard.
- 5. Reconnect the power, boot to the recovery disks, and install the factory image onto the mSATA SSD.
- 6. Verify the mSATA SSD is the first boot option in the BIOS.
- 7. Power down the workstation, and disconnect the power.
- 8. Reconnect the SATA HDD.

Windows ADK Boot Performance Assessment (Full Boot) test

- 1. Boot the system and bring up an administrative command prompt:
 - a. Select Windows Start orb.
 - b. Type cmd and right-click on cmd.exe.
 - c. Select Run as administrator.
- 2. Type Cmd.exe /c start /wait Rundll32.exe advapi32.dll, ProcessIdleTasks
- 3. Do not interact with the system until the command exits.
- 4. After the command exits wait 5 minutes before running the test.
- 5. Launch the Windows Assessment Console by clicking Windows Start orb→All Programs→Windows Kits→Windows ADK→Windows Assessment Console.
- 6. Select Run Individual Assessments and click Boot Performance Assessment (Full Boot).
- 7. Click Run.
- 8. Record the results.
- 9. Shut down the computer.
- 10. Repeat steps 1-9 twice.

ABOUT PRINCIPLED TECHNOLOGIES



Principled Technologies, Inc. 1007 Slater Road, Suite 300 Durham, NC, 27703 www.principledtechnologies.com We provide industry-leading technology assessment and fact-based marketing services. We bring to every assignment extensive experience with and expertise in all aspects of technology testing and analysis, from researching new technologies, to developing new methodologies, to testing with existing and new tools.

When the assessment is complete, we know how to present the results to a broad range of target audiences. We provide our clients with the materials they need, from market-focused data to use in their own collateral to custom sales aids, such as test reports, performance assessments, and white papers. Every document reflects the results of our trusted independent analysis.

We provide customized services that focus on our clients' individual requirements. Whether the technology involves hardware, software, Web sites, or services, we offer the experience, expertise, and tools to help our clients assess how it will fare against its competition, its performance, its market readiness, and its quality and reliability.

Our founders, Mark L. Van Name and Bill Catchings, have worked together in technology assessment for over 20 years. As journalists, they published over a thousand articles on a wide array of technology subjects. They created and led the Ziff-Davis Benchmark Operation, which developed such industry-standard benchmarks as Ziff Davis Media's Winstone and WebBench. They founded and led eTesting Labs, and after the acquisition of that company by Lionbridge Technologies were the head and CTO of VeriTest.

Principled Technologies is a registered trademark of Principled Technologies, Inc. All other product names are the trademarks of their respective owners.

Disclaimer of Warranties; Limitation of Liability:

PRINCIPLED TECHNOLOGIES, INC. HAS MADE REASONABLE EFFORTS TO ENSURE THE ACCURACY AND VALIDITY OF ITS TESTING, HOWEVER, PRINCIPLED TECHNOLOGIES, INC. SPECIFICALLY DISCLAIMS ANY WARRANTY, EXPRESSED OR IMPLIED, RELATING TO THE TEST RESULTS AND ANALYSIS, THEIR ACCURACY, COMPLETENESS OR QUALITY, INCLUDING ANY IMPLIED WARRANTY OF FITNESS FOR ANY PARTICULAR PURPOSE. ALL PERSONS OR ENTITIES RELYING ON THE RESULTS OF ANY TESTING DO SO AT THEIR OWN RISK, AND AGREE THAT PRINCIPLED TECHNOLOGIES, INC., ITS EMPLOYEES AND ITS SUBCONTRACTORS SHALL HAVE NO LIABILITY WHATSOEVER FROM ANY CLAIM OF LOSS OR DAMAGE ON ACCOUNT OF ANY ALLEGED ERROR OR DEFECT IN ANY TESTING PROCEDURE OR RESULT.

IN NO EVENT SHALL PRINCIPLED TECHNOLOGIES, INC. BE LIABLE FOR INDIRECT, SPECIAL, INCIDENTAL, OR CONSEQUENTIAL DAMAGES IN CONNECTION WITH ITS TESTING, EVEN IF ADVISED OF THE POSSIBILITY OF SUCH DAMAGES. IN NO EVENT SHALL PRINCIPLED TECHNOLOGIES, INC.'S LIABILITY, INCLUDING FOR DIRECT DAMAGES, EXCEED THE AMOUNTS PAID IN CONNECTION WITH PRINCIPLED TECHNOLOGIES, INC.'S TESTING. CUSTOMER'S SOLE AND EXCLUSIVE REMEDIES ARE AS SET FORTH HEREIN.